Building Scales

If you do not know your scales by memory (which I encourage you to do), please use the Whole Step, Half Step pattern to help you build a scale.

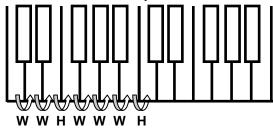
MAJOR SCALES

The Major scale W H step pattern is: W W H W W W H You can remember this by thinking W W H and another W W H with a W step in between.



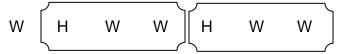
OR

Write the W H steps based on the C Major scale.



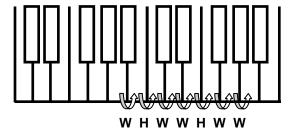
NATURAL MINOR SCALES

The Natural minor scale W H step pattern is: W H W W H W W You can remember this by thinking of a W step at the beginning followed by H W W, H W W



OR

Write the W H steps based on the A minor scale:

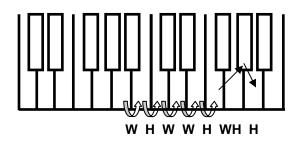


HARMONIC MINOR SCALES

The Harmonic minor scale W H step pattern is:

W H W W H HW H

Write the W H steps based on the A Harmonic minor scale:



BUILDING A SCALE on the STAFF

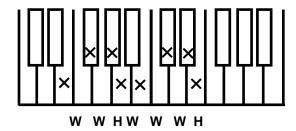
- 1. Write in the notes without accidentals.
- 2. Write in the accidentals

EXAMPLE: E Major

1. Write in the notes without accidentals.



2. Write in the accidentals based on the W H step pattern.



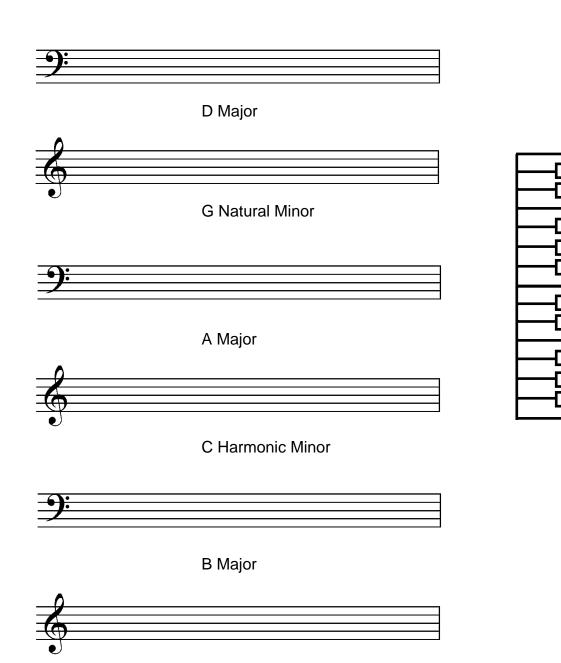


Building Scales

NΑ	١M	E:										

Build the following scales on the staff.

- 1. Write in the notes without accidentals.
- 2. Look at the keyboard to determine what the pattern of W and H steps are.
- 3. Write in the accidentals.



B Natural Minor